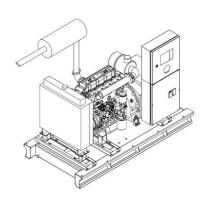
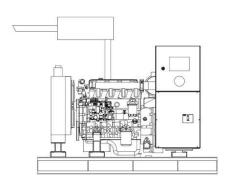
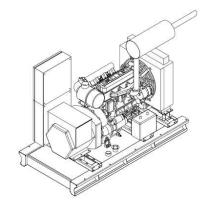


**Product Code:** RGS-385-BD 50 Hz Diesel Generator Set







## **Power Output**

Standby Power (kVA): 385 Prime Power (kVA): 350

## **Dimensions & Weight**

	W	x L x H (ı	mm)	Weight (kg)	Fuel Tank Capacity (Lt)
Soundproof	1400	4800	2030	3378	600
Open Frame	1400	3200	1753	2853	600

### **Definitions of Applications**

### Standby Power

Emergency standby power is defined as the maximum power available during a variable electrical power sequence, under the stated operating conditions, for which a generating set is capable of delivering in the event of a utily power outage or under test considions for up to 200h of operation per year with the maintenance intervals and procedures being carried out as prescribed by manufacturers. The permissible average output over 24h of operation shall not exceed 70% of the ESP unless otherwise agreed by the engine manufacturer. With standby rated generators there is no overload capability. (ISO8528-1: 2018)

### **Prime Power**

Prime power is defined as being the maximum power which a generating set is capable of delivering continuously while supplying a variable electrical load when operated for an unlimited number of hours per year under the agreed operating conditions with the maintenance intervals and procedures being carried out as prescribed by the manufacturer. The permissible average power output, over 24 h of operation shall not exceed 70 % of the Prime power unless otherwise agreed by the RIC engine manufacturer. Unless otherwise stated, and taking into account the site operating conditions (refer to the manufacturer data sheet), a 10 % overload power is permitted for a period of one hour with or without interruptions, within 12 hours of operation. (ISO8528-1 : 2018)

# **RGS POWER**

#### **ENGINE**

Engine Brand Baudouin
Engine Model 6M21G400-5

Cylinder Configuration In-Line
Number of Cylinders 6
Displacement (Lt) 12,54
Bore (mm) 127
Stroke (mm) 165
Compression Ratio 16:1

Aspiration Type Turbo-Charged / Aftercooler

Governor Type Electronic
Cooling System Water
Coolant Capacity 47 It
Lubrication Oil Capacity 30 It
Electrical System (DC) 24

Speed/ Frequency 1500 rpm / 50 Hz

**Engine Gross Power** 385 KW Fuel Consumption %110 ESP 91,3 lt/h Fuel Consumption %100 ESP 82,1 lt/h Fuel Consumption %75 ESP 60,7 lt/h Fuel Consumption %50 ESP 41 lt/h 580 C° **Exhaust Outlet Temperature Exhaust Gas Flow** 65 m3/ min Combustion Air Flow 24 m3/ min Cooling Air Flow 398 m3/ min





### **ALTERNATOR**

No of Phases 3 Power Factor 8,0 No of Bearings Single No of Poles 4 No of Leads 6 -12 **Insulation Class** Н Degree of Protection IP23 **Excitation System AVR** 



#### STANDARD COMPONENTS

### **ENGINE**

RGS POWER generator has a wide engine range. In RGS generator sets, leading engine brands that have state of the art technology and have compliance with ISO 8528, ISO 3046, BS 5514, DIN 6271 standarts, are being used. Low fuel consumption, high first step load capacity and common spare parts are the prominent features

### **ALTERNATOR**

In RGS generator sets, the using alternators are leading alternator brands. All alternators are pass necessary test process in mentioned IEC60034, BS4999-5000, VDE0530. There is no need bearing maintenance.

#### **CONTROL PANEL**

Standard control panel, that is used in RGS generator sets, ensures comfortable and safe usage. All measured and statistical parameters, operating modes, notice and alarms and condition of generator, are monitored easily from the control panel. On the front of the panel's metal body has electronic control module and the emergency stop button and the panel's metal body is made of steel sheet and is painted with electrostatic powder paint. The customer can monitor all fault in control panel screen.

### **BASEFRAME AND FUEL TANK**

Baseframe is manufactured from steel that has features and durability for carrying burden of generator set. All baseframes contain lifting lugs. All baseframes design and manfacturing are done by RGS generator in our own facility. All fuel tanks are made pressure test. The customer can see fuel level on fuel tank in all RGS generators.

### **COOLING SYSTEM**

All RGS generators are ready to work in high temperatures or low temperatures. All designs and equipment simulations are made by R&D team in RGS power.

### SOUNDPROOF CANOPY

RGS POWER 's canopies are manufactured in house. Our soundproof canopies are modular type & their installation is executed with screws and nuts without welding process. The canopies are designed for easy access to reduce effort and time spent during maintenance. Emergency stop button and control panel inspection window are standart design features in RGS POWER generator sets. Depending on request, RGS POWER can make container type soundproof enclosures.



#### **OPTIONAL FEATURES**

Cold climate package (Panel heater, alternator heater, webasto, oil heater, fuel heater)

Hot climate package (Tropical type radiator, industrial type air conditioning)

Remote radiator applications

Sycnhronisation Systems (Generator – generator, generator – mains)

Double bearing alternators

Air starting systems

Pre-lubrication systems

Above ground – under ground fuel tanks

Fuel automation systems

Residental or critical type silencer

PMG or AREP excitation systems

High voltage alternators

Seismic solutions

Digital voltage regulator

Protection circuit breakers

Synchronisation panels, transfer panels (3 pole or 4 pole)

Special painting for harsh climate

RGS POWER generator sets are produced in accordance with TSE, CE, ISO9001, ISO14001 standards

Technical information and values are according to ISO8528, ISO3046, IEC 600341, BS 4999-5000, VDE 0530 standards

Due to a continuous improvement policy RGS POWER reserves the right to amend details and specifications without prior notice and all information given is subject to the RGS POWER's current commercial conditions © RGS